St Peter's Primary School

Scheme of Work:

Computing

Growing Together in Knowledge, Wisdom and Faith

A Computing Education at St Peter's means that children leaving in year 6 have experienced a broad and balanced Computing Curriculum that develops both knowledge and skills for every child to be digitally literate and effective in their ability to use technology for all its positive benefits in the modern world and be armed with the knowledge of how to use this technology safely.

What children at St Peter's say about Computing at our school:

"I enjoy typing!" child in EYFS

"I think that I am good at computing because I learn new things and enjoy playing difficult games," child in year 1

"My school teaches me how to be safe online," said a child in year 2.

"I most enjoy computing lessons where I can use my ability to research topics and I can confidently do this on a variety of devices," LKS2 child.

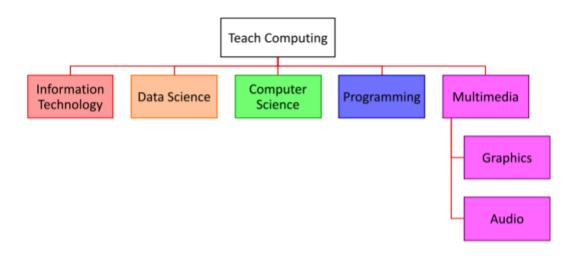
"My favourite computing lesson is working together to use Crumble to make replica of a fairground ride," UKS2 child.

Intent for Computing at St Peter's

At St Peter's we recognise that technology is everywhere and is an integral part of everyday life. We aim to deliver a broad and balanced computing curriculum that is discreetly taught as a subject within its own right but also has cross-curricular links to other subjects such as maths, English, science, design technology, PSHE and art. We want to model and educate our students with regards to how to use technology effectively, safely, responsibly and positively. We recognise that technology changes at a rapid pace and therefore we have chosen a

curriculum that is regularly updated to keep up to date with the advancements in computing and technology. Our teaching equipes pupils with the necessary knowledge and skills to responsibly, creatively and competently use technology for all its positive uses. We want our students to leave St Peter's being digitally literate and effective in their ability to use technology for all its positive benefits in the modern world.

The computing curriculum is split into five key areas which are focused on and revisited throughout our computing programme of study from the firm foundations in Year R to Year 6 at St Peter's, and include:



We want our pupils to have a breadth of experience to develop their understanding of themselves as individuals within their community but also as members of a wider global community and as responsible digital citizens.

Implementation of our Computing Curriculum at St Peter's

Across the year at St Peter's, our children will study a range of different topics and these topics are studied in-depth for a seasonal term and each of these terms have a unique focus.

To facilitate progression of learning, a comprehensive computing knowledge and skills progression this document has been created for teachers, which clearly shows progression across the years and complete coverage of the NC. In each year group, children will continually revisit prior learning from year to year but also from lesson to lesson. Knowledge organisers are available for each unit of study to help students retain the paramount information. Assessment of learning is provided at the end of each lesson and unit to ensure students learning is being embedded and misconceptions can be addressed.

Being safe on the internet is paramount in our teaching with the children. The SCARF PSHE curriculum thoroughly and regularly covers this area of learning, however, we reinforce this teaching also through our computing curriculum so that it is embedded as a cross-curricular feature so children can become masters and armed with the necessary knowledge and skills to make informed choices and know where to ask for help if needed.

We look to enhance children's learning and practical knowledge in computing through whole school celebrations such as Internet Safety Day and extra-curricular activities such as Jamcoding Computing Club, Touch-Typing Club and the development of Digital Leaders.

Impact of our Computing Curriculum at St Peter's

Once embedded, this spiral curriculum will not only develop knowledge, skills and key vocabulary about Computing, but children will also be able to communicate confidently about their own learning journey; having the necessary skills and growing understanding of how to make improvements to their Computing work.

The impact of the Computing curriculum can be monitored through formative and summative assessment methods. Each lesson including guidance to support teachers in assessing pupils against the learning objectives, such as with the inclusive review of learning at the end of each lesson as well as end of each unit which include outcome assessment opportunities.

The impact can also be evaluated through dedicated Computing leader time to perform learning walks, drop-ins, 'pupil voice' discussions and the development of Digital Floor Books. This informs the subject leader of the impact of Teach Computing and Barefoot Computing as it becomes an embedded curriculum through the school. After monitoring, the subject leader provides feedback to SLT and individuals/whole staff to address areas for development.

The expected impact of following the Teach Computing scheme and Barefoot Computing, within the EYFS, is that children will:

- Digitally literate
- Inspired to further explore the world of computing and express themselves
- Develop their ideas through information and technology as an active participant of a digital world.
- Are responsible, competent, confident and creative users of information and communication technology.

Inclusion of our Computing Curriculum at St Peter's

At St. Peter's all pupils can develop their computing knowledge, skills and understanding. The school promotes equal opportunities and fairness of distribution of technological resources, with online timetables. Teachers are made aware of children in their class who have a specific learning need and actions are put in place to ensure that barriers to learning are minimised. Whether that is 1:1 support, pre-teaching of key concepts or adaptations to the learning environment, every effort it made to allow for all children to gain in their understanding and knowledge needed to develop digital literacy.

EYFS Mars class

Term	Themes	Knowledge and Skills
Term1	Busy Bodies	Knowledge:
Term 2	Awesome Autumn	Personal, Social and Emotional Development –
Term 3	Winter	I can wait a short amount of
	Warmers/Springtime	time for something I want eg: a computer loading / an App to work
Term 4	Super Space	I know how to complete a
Term 5	Summer Fun	familiar task independently and with
Term 6	Boats Ahoy	support will try new things. Eg: a computer programme / Beebot.
	Le C	I can select tools and resources that I need to complete a task of my own choosing. I know how to be safe online. SCARF Guidance I know that a password is secret. Physical Development I know how to use an iPad or tablet appropriately. I know how to use my fingers
		on a touch screen, and control a mouse/touchpad on a computer. Understanding the World I know how to use a camera ie: on an iPad. I know how to work a simple programable toy. I can select and use technology for particular purposes. I know how technology is used in my own home. I know that technology has changed since my adults were young. Expressive Art and Design Children can safely use a range of technology for a purpose.

End point at the end of EYFS

2020 EYFS framework

Personal, Social and Emotional Development

- Show resilience and perseverance in the face of a challenge.
- Know and talk about the different factors that support their overall health and wellbeing.
- sensible amounts of 'screen time'.

Physical Development

 Develop their small motor skills so that they can use a range of tools competently, safely and confidently.


Expressive Arts and Design

 Explore, use and refine a variety of artistic effects to express their ideas and feelings.

Year 1 Pluto Class

Term	Knowledge	Skills
Term 1	-To identify technology	" -l can explain how these technology examples
Computing systems and	-To identify a computer and its main	help us
networks – Technology	parts	- I can explain technology as something that helps
around us	-To use a mouse in different ways	US
	-To use a keyboard to type on a	I can locate examples of technology in the classroom"
	computer -To use the keyboard to edit text	" -I can name the main parts of a computer
	-To dise the keyboard to edit text -To create rules for using technology	- I can switch on and log into a computer
	responsibly	- I can use a mouse to click and drag"
		" -I can click and drag to make objects on a
		screen
		- I can use a mouse to create a picture
		- I can use a mouse to open a program"
		" -I can save my work to a file
	- 0 -	- I can say what a keyboard is for
	-1C (L	- I can type my name on a computer"
	000	" -I can delete letters - I can open my work from a file
		- I can use the arrow keys to move the cursor"
	/ Y / '	" -I can discuss how we benefit from these rules
		- I can give examples of some of these rules
	7 7	- I can identify rules to keep us safe and healthy
	1 1 2 2	when we are using technology in and beyond the
		home"
Term 2	-To describe what different freehand	" -I can draw lines on a screen and explain which
Creating media – Digital	tools do	tools I used
painting	-To use the shape tool and the line tools	- I can make marks on a screen and explain which
	-To make careful choices when painting	tools I used
	a digital picture -To explain why I chose the tools I used	- I can use the paint tools to draw a picture" " -I can make marks with the square and line tools
	-To use a computer on my own to paint	- I can use the shape and line tools effectively
	a picture	- I can use the shape and line tools to recreate the
	-To compare painting a picture on a	work of an artist"
	computer and on paper	" -l can choose appropriate shapes
		- I can create a picture in the style of an artist
		- I can make appropriate colour choices"
	V	" -I can choose appropriate paint tools and colours
		to recreate the work of an artist
		- I can say which tools were helpful and why
		I know that different paint tools do different jobs" I can change the colour and brush sizes
		- I can make dots of colour on the page
		- I can use dots of colour to create a picture in the
		style of an artist on my own"
		" -I can explain that pictures can be made in lots
		of different ways
		- I can say whether I prefer painting using a
		computer or using paper
		- I can spot the differences between painting on a
Term 3	-To act out a given word	computer and on paper" " -I can follow an instruction
Programming A –	-To act out a given word -To combine forwards and backwards	- I can joiled an instruction - I can give directions
Moving a robot	commands to make a sequence	- I can give directions - I can recall words that can be acted out"
oving a robot	-To combine four direction commands to	" -I can compare forwards and backwards
	make sequences	movements
	-To plan a simple program	- I can predict the outcome of a sequence
	-To find more than one solution to a	involving forwards and backwards commands
		- I can start a sequence from the same place"
	-To find more than one solution to a	- I can start a sequence from the same place" " -I can compare left and right turns
	-To find more than one solution to a	- I can start a sequence from the same place"

		- I can predict the outcome of a sequence
		involving up to four commands"
		" -I can choose the order of commands in a
		sequence
		- I can debug my program
		- I can explain what my program should do"
		" -I can identify several possible solutions
		- I can plan two programs
		- I can use two different programs to get to the
		same place"
Term 4	-To label objects	" -I can describe objects using labels
Data and information –	-To identify that objects can be counted	- I can identify the label for a group of objects
Grouping data	-To describe objects in different ways	- I can match objects to groups"
Grouping data	-To count objects with the same	" -I can count a group of objects
	properties	- I can count objects
	-To compare groups of objects	- I can group objects"
	-To answer questions about groups of	" -I can describe an object
	objects	- I can describe a property of an object
		- I can find objects with similar properties"
		"-I can count how many objects share a property
		- I can group objects in more than one way
	12000	- I can group similar objects"
		" -l can choose how to group objects
	/ Y , '	- I can describe groups of objects
		- I can record how many objects are in a group"
	1 The second sec	
	A	" -l can compare groups of objects
		- I can decide how to group objects to answer a
		question
		- I can record and share what I have found"
Term 5	-To use a computer to write	" -I can identify and find keys on a keyboard
Creating media – Digital	-To add and remove text on a computer	- I can open a word processor
writing	-To identify that the look of text can be	- I can recognise keys on a keyboard"
	changed on a computer	" -I can enter text into a computer
	-To make careful choices when	- I can use backspace to remove text
	changing text	- I can use letter, number, and space keys"
	-To explain why I used the tools that I	" -l can explain what the keys that I have learnt
	chose	about already do
	-To compare typing on a computer to	- I can identify the toolbar and use bold, italic, and
	writing on paper	underline
	writing on paper	- I can type capital letters"
	XX	
	N .	" -l can change the font
		- I can select all of the text by clicking and
		dragging
		- I can select a word by double-clicking"
		" -I can decide if my changes have improved my
		writing
		- I can say what tool I used to change the text
		- I can use 'undo' to remove changes"
		" -l can explain the differences between typing
		and writing
		- I can make changes to text on a computer
Torm 6	To shoop a command for a siver	- I can say why I prefer typing or writing"
Term 6	-To choose a command for a given	" -l can compare different programming tools
Programming B -	purpose	- I can find which commands to move a sprite
Programming	-To show that a series of commands can	- I can use commands to move a sprite"
animations	be joined together	" -I can run my program
	-To identify the effect of changing a	- I can use a Start block in a program
	value	- I can use more than one block by joining them
	-To explain that each sprite has its own	together"
	instructions	" -I can change the value
	-To design the parts of a project	- I can find blocks that have numbers
	-To use my algorithm to create a	- I can say what happens when I change a value"
	program	" -I can add blocks to each of my sprites
	program	- I can delete a sprite
		·
		- I can show that a project can include more than
		one sprite"




Year 2 Earth Class

Term	Knowledge	Skills
Term 1 Computing systems and networks – IT around us	-To recognise the uses and features of information technology -To identify the uses of information technology in the school -To identify information technology beyond school -To explain how information technology helps us -To explain how to use information technology safely -To recognise that choices are made when using information technology	" -I can describe some uses of computers - I can identify examples of computers - I can identify that a computer is a part of IT" " -I can identify examples of IT - I can identify that some IT can be used in more than one way - I can sort school IT by what it's used for" " -I can find examples of information technology - I can sort IT by where it is found - I can talk about uses of information technology" " -I can demonstrate how IT devices work together - I can recognise common types of technology - I can say why we use IT" " -I can list different uses of information technology - I can say how rules can help keep me safe - I can talk about different rules for using IT" " -I can explain the need to use IT in different ways - I can identify the choices that I make when using IT - I can use IT for different types of activities"
Term 2 Creating media – Digital photography	-To use a digital device to take a photograph -To make choices when taking a photograph -To describe what makes a good photograph -To decide how photographs can be improved -To use tools to change an image -To recognise that photos can be changed	"-I can explain what I did to capture a digital photo - I can recognise what devices can be used to take photographs - I can talk about how to take a photograph" "-I can explain the process of taking a good photograpl - I can explain why a photo looks better in portrait or landscape format - I can take photos in both landscape and portrait format" "-I can discuss how to take a good photograph - I can identify what is wrong with a photograph - I can improve a photograph by retaking it" "-I can experiment with different light sources - I can explain why a picture may be unclear - I can explain why a picture may be unclear - I can explain my choices - I can recognise that images can be changed - I can use a tool to achieve a desired effect" "-I can apply a range of photography skills to capture a photo - I can identify which photos are real and which have been changed
Term 3 Programming A – Robot algorithms	-To describe a series of instructions as a sequence -To explain what happens when we change the order of instructions -To use logical reasoning to predict the outcome of a program -To explain that programming projects can have code and artwork -To design an algorithm -To create and debug a program that I have written	- I can recognise which photos have been changed" "-I can choose a series of words that can be enacted as a sequence - I can follow instructions given by someone else - I can give clear instructions" "-I can show the difference in outcomes between two sequences that consist of the same commands - I can use an algorithm to program a sequence on a floor robot - I can use the same instructions to create different algorithms" "-I can compare my prediction to the program outcome - I can follow a sequence - I can predict the outcome of a sequence" "-I can explain the choices I made for my mat design - I can identify different routes around my mat - I can test my mat to make sure that it is usable" "-I can create an algorithm to meet my goal - I can explain what my algorithm should achieve - I can use my algorithm to create a program" "-I can plan algorithms for different parts of a task

Term 4 Data and information – Pictograms To recognise that we can count and compare objects using tally charts -To recognise that objects can be represented as pictures -To create a pictogram -To select objects by attribute and make comparisons -To recognise that people can be described by attributes -To explain that we can present information using a computer -To explain that we can present information using a computer -To an a can tally count as a total" -I can represent a tally count as a total" -I can use a computer to view data in a different format objects by attributes -To explain that we can present information using a computer -To explain that we can present information using a computer -To a explain what the pictogram shows -I can organise data in a tally chart -I can use a tally chart to create a pictogram shows -I can organise data in a tally chart -I can use a tally chart to create a pictogram shows -I can create a pictogram to arrange objects by an attribute -I can tally objects using a common attribute -I can create a pictogram and draw conclusions from it -I can greate a pictogram and draw conclusions from it -I can greate a pictogram and draw conclusions from it -I can greate a pictogram and draw conclusions from it -I can use a computer program to present information in different ways' -I can describe music using adjectives -I can identify simple differences in pieces of music -I can explain that music is created and played by humans -I can play an instrument following a rhythm pattern' -I can explain that music is a sequence of notes -I can identify that music is a sequence of notes -I can identify that music is a sequence of notes -I can identify that music is a sequence of notes -I can identify that music is on a computer' -I can concert industry in the pictogram shows -I can identify that music is a sequence of notes -I can identify that music is a sequence of notes -I can identify that music is on a computer on a computer' -I can a sequence of notes t			
Term 5 Creating media - To reade a program using a computer - To say how music can make us feel - To explain that the are patterns in usic computer - To create a pictogram with sould use a computer or create a pictogram with sould be a computer - To create a pictogram with sould be a computer - To create a pictogram with sould be a computer - To create a pictogram with sould be a computer - To create a pictogram with sould be a computer - To create a pictogram with sould be a computer - To create a pictogram with sould be a computer - To create a pictogram with sould be a computer - To use a computer to reate a pictogram of the sould be a computer - To use a computer to create a pictogram of the sould be a computer - To use a computer to create a pictogram of the sould be a computer - To use a computer to create a pictogram of the sould be a computer - To use a computer to create a pictogram of the sould be a computer - To use a computer to create a pictogram of the sould be a computer - To use a computer to create a pictogram of the sould be a computer - To use a computer to create a pictogram of the sould be a computer - To use a computer to create a pictogram of the sould be a computer - To use a computer to create a pictogram of the sould be a computer - To use a computer to create a pictogram of the sould be a computer - To use a computer to create a pictogram of the sould be a computer - To use a computer to create a pictogram of the sould be a computer - To use a computer to create a pictogram of the sould be a computer - To use a computer to create a pictogram of the sould be a computer - To use a computer to create a pictogram of the sould be a computer - To use a computer to create a pictogram of the sould be a computer - To use a computer to create a pictogram of the sould be a computer - To use a computer to create a pictogram of the sould be a computer - To use a computer to use a computer - To use a computer - To use a computer to use a computer - To use a computer - To use a computer - To use a			- I can put together the different parts of my program
Data and information Pictograms Tere cognise that objects can be represented as pictures To explain that we can present Information using a computer To explain that we can present information using a computer To explain that we can present information using a computer Term 5 Creating media To explain that sound using a computer Term 5 Creating media To explain that sound using a computer To say how music can make us feel To explain that sound using a computer Term 5 Creating media To explain that sound using a computer Term 5 Creating media To computer To use a computer to create a pictogram to arrange objects by an attribute To experiment with sound using a computer To reste music for a purpose To rester wand refine our computer work To evalva and refine our computer To use a computer to create a musical pattern To create music for a purpose To rester wand refine our computer To a create a pictogram using a computer work To experiment with sound using a computer To experiment with sound using a computer To use a computer to create a musical pattern To a create a music for a purpose To rester wand refine our computer To enest music for a purpose To rester wand refine our computer To experiment with sound using a computer work To each music for a purpose To enest a process our formation in different ways: To an explain that usus is selected and played by humans To an explain that pusic for a purpose To ensure and the fine our computer To an explain that pusic for a purpose To ensure and the fine our computer To each and a sequence of notes to my trythin To ensure any process of the fine my musics can be played in different ways: To explain that a sequence of commands has a start To explain that a sequence of commands has a start To explain that a sequence of commands has a start To explain that a sequence of commands in a computer of the fine my musics and program using a yound design To create a program using any own design To create a program using any own d	Term 4	-To recognise that we can count and	
To racognise that objects can be represented as pictures To create a pictogram To select objects by attribute and make comparisons To recognise that people can be described by attribute and make comparisons To recognise that people can be described by attribute and make comparisons To recognise that people can be described by attributes To explain that we can present information using a computer To compare the compare to recognise that a sequence of compare people To can use a computer to view data in a different format To can use a computer to receive a pictogram shows To can organise data in a tally chart To can answer more than "less than and "most/least" questions about an attribute To can create a pictogram and draw conclusions from it To an give simple examples of why information should not be shared To identify that there are patterns in music To experiment with sound using a computer To use a computer to create a musical pattern To use a computer to create a musical pattern To use a computer to create a musical pattern To create music for a purpose To review and refine our computer To use a computer to create a musical pattern To use a computer to create a musical pattern To create music for a purpose To review and refine our computer To use a computer to create a purpose To review and refine our computer To use a computer to create a purpose To create music for a purpose To create a a program using a given design T			
represented as pictures -To create a pictogram -To select objects by attribute and make companisons -To recognise that people can be described by attributes -To explain that we can present information using a computer are a specific to explain what the pictogram shows - I can use a stally chart to create a pictogram shows - I can use a tally chart to create a pictogram shows - I can use a tally chart to create a pictogram shows - I can use a tally chart to create a pictogram shows - I can use a tally chart to create a pictogram shows - I can use a tally chart to create a pictogram to a tally chart - I can use a tally chart to create a pictogram to a tally chart - I can use a tally chart to create a pictogram to a tally chart - I can use a tally chart to create a pictogram to a tally chart - I can choose a suitable attribute - I can choose a suit			
-To create a pictogram -To select objects by attribute and make comparisons -To recognise that people can be described by attribute and the described by a described by an attribute and the described by a d	3		
-To select objects by attribute and make comparisons -To recognise that people can be described by attributes -To explain that we can present information using a computer -To explain that we can present information using a computer -To explain that we can present information using a computer -To explain that we can present information using a computer -To an answer more than? Item and information using a computer -To an answer more than? Item and information using a computer -To an answer more than? Item and information using a computer rore and a pictogram and draw conclusions from the shared -To identify that there are patterns in music -To experiment with sound using a computer rore an answer long than the subject of the shared -To use a computer to create a musical pattern -To create music for a purpose -To review and refine our computer -To create music for a purpose -To review and refine our computer -To create music for a purpose -To review and refine our computer -To create music for a purpose -To review and refine our computer -To create music for a purpose -To review and refine our computer -To create music for a purpose -To review and refine our computer -To create any our and review and refine our computer -To create any our any our and refine our computer -To create any our an			
To recognise that people can be described by attributes -To explain that we can present information using a computer -To explain intal we can present information using a computer -To explain intal we can present information using a computer -To explain that we can present information using a computer -To explain that we can present information using a computer -To explain that we can present information using a computer -To explain that we can present information using a computer -To explain that we can present information information using a computer -To explain that there are patterns in music -To explain that with sound using a computer -To use a computer to create a musical pattern -To review and refine our computer -To can present information in different ways -To explain that a sequence of computer to create a program using a given design -To create a pro			
described by attributes -To explain that we can present information using a computer information information using a computer information information using a computer information using a computer information information using a computer information information information information information using a computer information inform			
described by attributes -To explain that we can present information using a computer -To explain into we can present information using a computer -To explain into we can present information using a computer -To explain that we can present information using a computer -To use a computer to create a pictogram and draw conclusions from it in the computer into the shared in the shared i			
- To explain that we can present information using a computer - Can use a tally chart to create a pictogram" - Loan answer "more than/less than d'most/least' questions about an attribute - Loan create a pictogram to arrange objects by an attribute - Loan create a pictogram to arrange objects by an attribute - Loan choose a suitable attribute to compare people - Loan collect the data I need - Loan create a pictogram and draw conclusions from it - Loan gives simple examples of why information should not be shared - Loan share what I have found out using a computer - Loan share what I have found out using a computer - Loan use a computer program to present information in different was: - Loan describe music using adjectives - Loan explain that music is created and played by humans - Loan explain that music is created and played by humans - Loan connect images with spunds - Loan explain how my music can be played in different was; - Loan identify that music is a sequence of notes - Loan explain how I changed my work - Loan create a rhythm which represents an animal I vectoosen - Loan explain how to run my program - Loan create a rhythm which represents an animal I vectoosen - Loan describe my work - Loan identify that a program needs to be started - Loan destribe thow to run my program - Loan create a program using my own design - Lo create a program using my own design - Loan create a program based on the new design' - Loan choose backgrounds for the design - Loan create a program based on the new design' - Loan choose backgrounds for the design - Loan create a program based on the new design' - Loan choose the images for my own design - Loan choose the images for my own design - Loan choose the images for my own design' - Loa			
Information using a computer "I can answer 'more than'/less than' and 'most/least' questions about an attribute -I can create a pictogram to arrange objects by an attribute -I can create a pictogram to arrange objects by an attribute -I can callect the data I need -I can collect the data I need -I can create a pictogram and draw conclusions from it "-I can use a computer program to present information in different ways' -I can ashae what I have found out using a computer -I can use a computer program to present information in different ways' -I can describe music flag adjectives -I can identify simple differences in pieces of music -I can greate a rhythm pattern -I can create a musical pattern -I can create a rhythm pattern -I can create a rhythm pattern -I can pattern -I can create a rhythm pattern -I can pattern -I can connect images with sounds -I can pattern -I can explain that music is created and played by humans -I can connect images with sounds -I can pattern -I can explain how music can be played in different ways -I can pattern -I can explain how music is a sequence of notes -I can reate a mydem with represents an animal I've chosen -I can explain how I changed my work -I can areate a mythm which represents an animal I've chosen -I can reate a mydem with pitch -I can create a mythm which represents an animal I've chosen -I can areate an mythm which represents an animal I've chosen -I can areate an mythm which represents an animal I've chosen -I can areate an mythm which represents an animal I've chosen -I can areate an mythm which represents an animal I've chosen -I can areate an mythm which represents an animal I've chosen -I can areate an mythm which represents an animal I've chosen -I can areate an mythm which represents an animal I've chosen -I can dentify that a program needs to be started -I can change the outcome of a sequence of commands has a start -I can change the outcome of a sequence of commands -I can buil			
rem 5 Creating media - Digital music - To say how music can make us feel - I can collect the data I need computer - I can use a computer program to present information in different ways' - To experiment with sound using a computer - To use a computer to reate a musical pattern - To revew and refine our computer work - To revew and refine our computer work - To reveate music for a purpose - To review and refine our computer work - To reveate a program using a given design - To create a given design - To create a program using a given design - To create a program using a given design - To create a program using a given design - To create a program using a given design - To create a program using my own design - To decide how my project can be improved - To decide how my project can be improved - To decide how my project can be improved - To a compare my project to my design - I can choose the images for my own design - I can create a program based on the new design - I can compare my project to my design - I can choose the images for my own design - I can create a program based on the new design - I can create a program based on the new design - I can create a program based on the new design - I can create a program based on the new design - I can create a program based on the new design - I can create a program based on the new design - I can create a program based on the new design - I can create a program based on the new design - I can create a program based on the new design - I can change the outcome of a sequence of commands - I can create a program based on the new design - I can change the outcome of a sequence of commands - I can create a program based on the new design - I can choose the images for my own design - I can choose the images for my own design - I can choose the images for my own design - I can choose the images for my own design - I can choose the images for my own design - I can choose the images for my own design - I can choose the images for my own design - I can choose the imag			" -I can answer 'more than'/'less than' and 'most/least'
- I can create a pictogram to arrange objects by an attribute - I can tally objects using a common attribute - I can collect the data I need - I can create a pictogram and draw conclusions from it in the program of the data I need - I can create a pictogram and draw conclusions from it in the program of the data I need - I can create a pictogram and draw conclusions from it in the program of the data I need - I can share what I have found out using a computer - I can use a computer program to present information in different ways' - I can describe music using adjectives - I can a describe music using adjectives - I can explain that it about a piece of music - I can explain that usic is a created and played by humans - I can play an instrument following a rhythm pattern - I can explain that use a computer to experiment with pitch' - I can connect images with sounds - I can identify that music is a sequence of notes - I can identify that music is a sequence of notes - I can identify that music is a sequence of notes - I can explain how my music and describe how it makes me fe - I can explain how I changed my work - I can identify that a program needs to be started - I can a create a my animal's rhythm on a computer' - I can a explain how I changed my work - I can identify that a program needs to be started - I can identify that a program needs to be started - I can identify that a program needs to be started - I can identify that a program needs to be started - I can identify that a program needs to be started - I can identify that a program needs to be started - I can identify that a program needs to be started - I can choose backgrounds for			questions about an attribute
Term 5 Creating media - Digital music -To say how music can make us feel - I can create a pictogram and draw conclusions from it in the stream of the shared - I can create a pictogram and draw conclusions from it in the shared - I can create a pictogram and draw conclusions from it in the shared - I can share what I have found out using a computer - I can use a computer program to present information in different ways' -To experiment with sound using a computer - To use a computer to create a musical pattern - To create music for a purpose - To review and refine our computer - To a computer - To review and refine our computer - To a computer - To review and refine our computer - To a computer - To review and refine our computer - To a computer - To review and refine our computer - To a computer - To review and refine our computer - To a compute			·
"-I can choose a suitable attribute to compare people - I can collect the data I need - I can share what I have found out using a computer - I can use a computer program to present information in different ways" - I can use a computer program to present information in different ways. - To experiment with sound using a computer - To use a computer to create a musical pattern - To create music for a purpose - To review and refine our computer work - To create music for a purpose - To review and refine our computer work - I can explain that music is created and played by humans - I can explain that music is created and played by humans - I can explain that music is created and played by humans - I can explain that music is created and played by humans - I can explain that music is created and played by humans - I can explain that music is created and played by humans - I can explain that music is created and played by humans - I can explain that music is created and played by humans - I can explain that music is a sequence of music explain that music is a sequence of notes to my rhythm - I can careate a rhythm which represents an animal I've chosen - I can reate any animal's rhythm on a computer explaint that a sequence of commands has a start - To explain that a sequence of commands has a outcome - To create a program using a given design - To create a program using a given design - To create a program using my own design - To create a program using my own design - To create a program using my own design - To decide how my project can be improved - To an identify that there are pattern on a computer explaint that a sequence of commands - I can identify that there are pattern on a computer explaint that a sequence of commands explaint that a sequence of command			
"-I can choose a suitable attribute to compare people - I can collect the data I need - I can share what I have found out using a computer - I can use a computer program to present information in different ways" - I can use a computer program to present information in different ways. - To experiment with sound using a computer - To use a computer to create a musical pattern - To create music for a purpose - To review and refine our computer work - To create music for a purpose - To review and refine our computer work - I can explain that music is created and played by humans - I can explain that music is created and played by humans - I can explain that music is created and played by humans - I can explain that music is created and played by humans - I can explain that music is created and played by humans - I can explain that music is created and played by humans - I can explain that music is created and played by humans - I can explain that music is created and played by humans - I can explain that music is a sequence of music explain that music is a sequence of notes to my rhythm - I can careate a rhythm which represents an animal I've chosen - I can reate any animal's rhythm on a computer explaint that a sequence of commands has a start - To explain that a sequence of commands has a outcome - To create a program using a given design - To create a program using a given design - To create a program using my own design - To create a program using my own design - To create a program using my own design - To decide how my project can be improved - To an identify that there are pattern on a computer explaint that a sequence of commands - I can identify that there are pattern on a computer explaint that a sequence of commands explaint that a sequence of command			- I can tally objects using a common attribute"
- To say how music can make us feel Creating media - Digital music - To experiment with sound using a computer - To use a computer to create a musical pattern - To review and refine our computer work - To an explain that usus ic is created and played by humans - I can explain that music is created and played by humans - I can explain that music is created and played by humans - I can explain that music is created and played by humans - I can explain that music is created and played by humans - I can explain that music is created and played by humans - I can explain that music is created and played by humans - I can explain that music is created and played by humans - I can explain that music is created and played by humans - I can explain that music is created and played by humans - I can predict the vustom or a sequence of notes - To can explain that a sequence of commands - I can identify that a program needs to be started - To can identify the start of a sequence of commands - I can identify the start of a sequence of			
"-I can give simple examples of why information should not be shared -I can use a computer or gram to present information in different ways" Term 5 Creating media - To identify that there are patterns in music		e de la companya del companya de la companya del companya de la co	
"-I can give simple examples of why information should not be shared -I can use a computer or gram to present information in different ways" Term 5 Creating media - To identify that there are patterns in music			- I can create a pictogram and draw conclusions from it
Term 5 Creating media - Digital music -To say how music can make us feel - To identify that there are patterns in music - To experiment with sound using a computer - To use a computer to create a musical pattern - To use a computer to oreate a musical pattern - To create music for a purpose - To review and refine our computer work -To even music for a purpose - To review and refine our computer work -To explain that a sequence of commands has a start - To explain that a sequence of commands has an outcome - To create a program using a given design - To create a program using a given design - To create a program using my own design - To decide how my project can be improved -To decide how my project can be improved -To an obse backgrounds for the design - I can create a nalgorithm" - I can compect to my design - I can compect to my design - I can consec the images for my own design - I can create a program using a given design - To decide how my project can be improved -To explain that a sequence of commands has an outcome - I can predict the outcome of a sequence of commands - I can match two sequences with the same outcome - I can predict the outcome of a sequence of commands - I can music an decide which blocks to use to meet the design - I can create a program using my own design - I can create a program of the design - I can create a program of the design - I can create a program of the design - I can create a program of the design - I can create a program of the design - I can create a program of the design - I can consect the images of blocks to use to meet the design - I can create a program seed to the new design - I can compare my project to my design - I can compare my project to my design - I can compare my project to my design - I can compare my project to my design - I can compare my project to my design - I can develop my program - I can compare my project to my design - I can develop my program - I can create a program base on the new design - I can create a program base on the new design -			
Term 5 Creating media - To isay how music can make us feel or different ways" -To say how music can make us feel or dientify that there are patterns in music -To experiment with sound using a computer -To use a computer to create a musical pattern -To create music for a purpose -To review and refine our computer work -To real and play an instrument following a rhythm pattern' -To an explain how my music can be played in different ways' -To an identify simple differences in pieces of music ' -To an explain that music is created and played by humans -To an explain that music is created and played by humans -To an explain how my music can be played in different ways' -To explain that a sequence of commands has an outcome -To explain that a sequence of commands has an outcome -To explain that a sequence of commands has an outcome -To cate a program using a given design -To change a given design -To change a program using my own design -To change a program using my own design -To decide how my project can be improved -To decide how my project can be improved -To decide how my project can be improved -To an choose backgrounds for the design -To an choose backgrounds for the design -To an can b			
Term 5 Creating media - To isay how music can make us feel or different ways" -To say how music can make us feel or dientify that there are patterns in music -To experiment with sound using a computer -To use a computer to create a musical pattern -To create music for a purpose -To review and refine our computer work -To real and play an instrument following a rhythm pattern' -To an explain how my music can be played in different ways' -To an identify simple differences in pieces of music ' -To an explain that music is created and played by humans -To an explain that music is created and played by humans -To an explain how my music can be played in different ways' -To explain that a sequence of commands has an outcome -To explain that a sequence of commands has an outcome -To explain that a sequence of commands has an outcome -To cate a program using a given design -To change a given design -To change a program using my own design -To change a program using my own design -To decide how my project can be improved -To decide how my project can be improved -To decide how my project can be improved -To an choose backgrounds for the design -To an choose backgrounds for the design -To an can b			
Term 5 Creating media - Digital music -To identify that there are patterns in music -To experiment with sound using a computer -To use a computer to create a musical pattern -To create music for a purpose -To review and refine our computer work -To review and refine our computer work -To experiment with a sequence of commands has an outcome or commands has an outcome or commands has a start -To explain that a sequence of commands has a start -To create a program using a given design -To create a program using a given design -To create a program using a given design -To create a program using a compare my project can be improved -To decide how my project can be improved -To a say what I do and don't like about a piece of music -I can explain that music is created and played by humans -I can play an instrument following a rhythm pattern' -I can use a computer to experiment with pitch' -I can use a computer to experiment with pitch' -I can add a sequence of notes to my rhythm -I can create a rhythm which represents an animal I've chosen -I can decide a program using a given design -To create a program using a given design -To create a program using a given design -To a can decide how my project can be improved -To decide how my project can be improved -To a decide how my project can be improved -To create a program using a given design -I can choose backgrounds for the design -I can choose the mages for my own design -I can create an algorithm'' -I can compare my project to my design -I can create an algorithm'' -I can compare my project to my design -I can create an algorithm'' -I can compare my project to my design -I can create an algorithm'' -I can compare my project to my design -I can create an algorithm'' -I can compare my project to my design -I can create an algorithm'' -I can compare my project to my design -I can create an algorithm'' -I can compare my project to my design		1 1	
Term 5 Creating media - Digital music To identify that there are patterns in music To experiment with sound using a computer To use a computer to create a musical pattern work To review and refine our computer work To real a pattern on a computer work To an identify that music is created and played by humans To an explain that music is or piece of music To an explain how my music an explain on a computer work To explain that a sequence of commands has an outcome To explain that a sequence of commands has an outcome To reate a program using diventify that a program needs to be started To an identify that a program needs to be started To explain that a sequence of commands has an outcome To create a program using diventify that a program needs to be started To create a program using wown design To change a given design To capte a program using my own design To decide how my project can be improved To decide how my project can be improved To an choose backgrounds for the design I can choose the images to my own design I can create a program based on the new design' I can compare my project to my design I can create a program based on the new design' I can create a program work of the design of the new de			
Creating media - Digital music -To experiment with sound using a computer -To create music for a purpose -To review and refine our computer work -To eview and refine our computer -To review and refine our computer -To review and refine our computer -To review and refine our computer -To explain that a sequence of computer -To explain that a sequence of compands has a start -To explain that a sequence of commands has a no utcome -To create a program using a given design -To create a program using my own design -To a decide how my project can be improved -To explain that a sequence of commands -I can decide which blocks to use to meet the design -I can create a program based on the new design' -I can choose backgrounds for the design -I can create a program based on the new design' -I can choose backgrounds for the design -I can create a program based on the new design' -I can choose backgrounds for the design -I can create a nalgorithm'' -I can cleance of to music -I can debug my project to my design -I can choose backgrounds for the design -I can create a program based on the new design' -I can choose backgrounds for the design -I can create a program based on the new design' -I can create a program proper to my design -I can debug my project to my design -I can choose backgrounds for the design -I can create an algorithm'' -I can compand my design -I can create an algorithm'' -I can compand my design -I can compand my design -I can create an algorithm'' -I can compand my design -I can create an algorithm'' -I can compand my design -I can compand my design -I can compand my design -I can comp	Term 5	-To say how music can make us feel	
Digital music To experiment with sound using a computer To use a computer to create a musical pattern To create music for a purpose To review and refine our computer work To review and refine our computer work To review and refine our computer work Ten explain that music is created and played by humans I can play an instrument following a rhythm pattern' I can connect images with sounds I can play an instrument following a rhythm pattern' I can connect images with sounds I can play an instrument following a rhythm pattern' I can connect images with sounds I can play an instrument following a rhythm pattern' I can connect images with sounds I can play an instrument following a rhythm pattern' I can connect images with sounds I can play an instrument following a rhythm pattern' I can connect images with sounds I can play an instrument following a rhythm pattern' I can uplay an instrument following a rhythm pattern' I can eate an instrument following a rhythm pattern' I can connect images with sounds I can play an instrument following a rhythm pattern' I can eate an aplay an instrument following a rhythm pattern' I can uplay an instrument following a rhythm pattern' I can uplay an instrument following a rhythm pattern' I can connect images with sounds I can refine my musical pattern on a computer' I can explain how my music is a sequence of notes to my rhythm I can create a rhythm which represents an animal I've chosen I can refine my musical pattern on a computer' I can explain how I changed my work I can explain how I changed my work I can identify that an program needs to be started I can identify the start of a sequence I can show how to run my program' I can dender the outcome of a sequence of commands I can dender the outcome of a sequence of commands I can work out the actions of a sprite in an algorithm' I can choose hackgrounds for the design I can choose hackgrounds for the design I can choose characters for the design I can create a program based on the new de			
-To experiment with sound using a computer -To use a computer to create a musical pattern -To review and refine our computer work -To review and refine our computer and the service of the ser			
computer -To use a computer to create a musical pattern -To create music for a purpose -To review and refine our computer work -To an explain that music is a sequence of music and use a computer to experiment with pitch and use a computer and use a computer to experiment with pitch and use a computer and use a computer and use a computer and use a computer and use and us	g		
To use a computer to create a musical pattern -To create music for a purpose -To review and refine our computer work -To an explain how my music can be played in different ways -To an explain how my musical pattern on a computer work work work work work work work wor			
humans I can play an instrument following a rhythm pattern" I can relate an idea to a piece of music I can relate an idea to a piece of music I can use a computer to experiment with pitch" I can add a sequence of notes to my rhythm I can add a sequence of notes to my rhythm I can create a rhythm which represents an animal I've chosen I can relate an idea to a piece of music I can use a computer to experiment with pitch" I can add a sequence of notes to my rhythm I can create a rhythm which represents an animal I've chosen I can greate my animal's rhythm on a computer" I can explain how I changed my work I can listen to music and describe how it makes me feel can listen to music and describe how it makes me feel can iten to music and describe how it makes me feel can review my work. I can identify that a program needs to be started I can identify the start of a sequence of commands has an outcome I can identify the start of a sequence of commands I can match two sequences with the same outcome I can build the sequence of to blocks I use to meet the design I can choose backgrounds for the design I can choose characters for the design I can choose characters for the design I can choose the images for my own design I can choose the images for my own design I can compare my project to my design			
-To create music for a purpose -To review and refine our computer work -To review and refine our computer -To review and refine our computer -To an idea to a piece of music -I can relate an idea to a piece of music -I can explain how music can be played in differen ways -I can explain how music can be played in differen ways -I can identify that music is a sequence of notes -I can refine my musical pattern on a computer" -I can add a sequence of notes to my rhythm -I can create a rhythm which represents an animal I've chosen -I can review my work -I can listen to music and describe how it makes me ference a program using a given design -To create a program using a given design -To create a program using a given design -To create a program using my own design -To decide how my project can be improved -I can chose backgrounds for the design -I can choose characters for the design -I can choose characters for my own design -I can choose the images for my own design -I can compare my project to my design -I can compare my project to my design -I can compare my project to my design -I can choose the images for my own design -I can compare my project to my design -I can compare my project to my design			
-To review and refine our computer work -To review and refine our computer work -To an can cannect images with sounds -To an use a computer to experiment with pitch" -To an explain how my music can be played in different ways -To can identify that music is a sequence of notes -To an identify that music is a sequence of identify that music is a sequence			- I can play an instrument following a rhythm pattern"
work - I can relate an idea to a piece of music - I can use a computer to experiment with pitch "I - I can explain how my music can be played in differen ways - I can identify that music is a sequence of notes - I can identify that music is a sequence of notes - I can identify that music is a sequence of notes - I can effine my musical pattern on a computer "I can ead a sequence of notes to my rhythm - I can create a rhythm which represents an animal I've chosen - I can relate an idea to a piece of music - I can identify that music is a sequence of notes to my rhythm - I can create a rhythm which represents an animal I've chosen - I can explain how I changed my work - I can explain how I changed my work - I can explain how I changed my work - I can explain how I changed my work - I can explain how I changed my work - I can explain how I changed my work - I can explain how I changed my work - I can explain how I changed my work - I can explain how I changed my work - I can explain how I changed my work - I can explain how I changed my work - I can explain how I changed my work - I can explain how I changed my work - I can explain how I changed my work - I can explain how I changed my work - I can explain how I changed my work - I can explain how I changed my each particular in a sequence of commands - I can identify that a program needs to be started - I can identify that a program needs to be started - I can identify that a program needs to be started - I can identify that a program needs to be started - I can identify that a program needs to be started - I can show how to run my program - I can explain how I changed my explain hat a sequence of commands - I can explain how I changed my explain hat a sequence of can describe how it makes me fe - I can explain how I changed my explain that a sequence of can explain hat a sequence of can describe how it makes me fe - I can explain how I changed my explain that a program needs to be started - I can identify that a program needs to be started - I can explain how I			
- I can use a computer to experiment with pitch" "-I can explain how my music can be played in differen ways - I can identify that music is a sequence of notes - I can refine my musical pattern on a computer" "-I can add a sequence of notes to my rhythm - I can create a rhythm which represents an animal I've chosen - I can reate my animal's rhythm on a computer" "-I can explain how I changed my work - I can listen to music and describe how it makes me fe - I can review my work" - I can identify that a program needs to be started - I can show how to run my program" "-I can identify the start of a sequence - I can show how to run my program" "-I can chose the outcome of a sequence of commands - I can match two sequences with the same outcome - I can predict the outcome of a sequence of commands - I can work out the actions of a sprite in an algorithm" "-I can choose backgrounds for the design - I can create a program based on the new design - I can create			
Programming B - Programming quizzes -To explain that a sequence of commands has a start -To explain that a sequence of commands has an outcome -To create a program using a given design -To decide how my project can be improved -To decide how my project can be improved -To an identify that music is a sequence of notes -I can refine my musical pattern on a computer" -I can an add a sequence of notes to my rhythm -I can create a rhythm which represents an animal I've chosen -I can create my animal's rhythm on a computer" -I can explain how I changed my work -I can listen to music and describe how it makes me fee -I can review my work' -I can identify that a program needs to be started -I can identify the start of a sequence -I can identify the start of a sequence of commands -I can match two sequences with the same outcome -I can match two sequences of blocks I need -I can work out the actions of a sprite in an algorithm" -I can choose characters for the design -I can choose characters for the design -I can choose characters for the design -I can choose the images for my own design -I can compare my project to my design -I can debug my program		/XX/4XX	
Programming B - Programming quizzes -To explain that a sequence of commands has a start -To explain that a sequence of commands has an outcome -To create a program using a given design -To decide how my project can be improved -To decide how my project can be improved -To an identify that music is a sequence of notes -I can refine my musical pattern on a computer" -I can an add a sequence of notes to my rhythm -I can create a rhythm which represents an animal I've chosen -I can create my animal's rhythm on a computer" -I can explain how I changed my work -I can listen to music and describe how it makes me fee -I can review my work' -I can identify that a program needs to be started -I can identify the start of a sequence -I can identify the start of a sequence of commands -I can match two sequences with the same outcome -I can match two sequences of blocks I need -I can work out the actions of a sprite in an algorithm" -I can choose characters for the design -I can choose characters for the design -I can choose characters for the design -I can choose the images for my own design -I can compare my project to my design -I can debug my program		KX	
- I can identify that music is a sequence of notes - I can refine my musical pattern on a computer" " - I can add a sequence of notes to my rhythm - I can create a rhythm which represents an animal I've chosen - I can explain how I changed my work - I can listen to music and describe how it makes me ference are review my work" - I can review my work" - I can identify that music is a sequence of notes - I can create a rhythm which represents an animal I've chosen - I can explain how I changed my work - I can explain how I changed my work - I can explain how I changed my work - I can explain how I changed my work - I can explain how I changed my work - I can explain how I changed my work - I can review my work" " - I can identify the start of a sequence - I can identify the start of a sequence of commands - I can how how to run my program" " - I can change the outcome of a sequence of commands - I can match two sequences with the same outcome - I can predict the outcome of a sequence of commands - I can match two sequences of blocks I need - I can decide which blocks to use to meet the design - I can choose characters for the design - I can choose backgrounds for the design - I can choose characters for the design - I can choose characters for the design - I can choose the images for my own design - I can choose the images for my own design - I can compare my project to my design - I can chebug my program			
- I can refine my musical pattern on a computer"			- I can identify that music is a sequence of notes
- I can create a rhythm which represents an animal I've chosen - I can create my animal's rhythm on a computer" - I can explain how I changed my work - I can listen to music and describe how it makes me ference of commands has a start - To explain that a sequence of commands has an outcome - To create a program using a given design - To create a program using my own design - To decide how my project can be improved - I can review my work" - I can identify that a program needs to be started - I can identify the start of a sequence - I can show how to run my program" - I can change the outcome of a sequence of commands - I can predict the outcome of a sequence of commands - I can predict the outcome of a sequence of commands - I can build the sequences of blocks I need - I can decide which blocks to use to meet the design - I can choose characters for the design - I can create a program based on the new design" - I can choose the images for my own design - I can compare my project to my design - I can debug my program			
Chosen - I can create my animal's rhythm on a computer" " -I can explain how I changed my work - I can listen to music and describe how it makes me fer - I can review my work" Term 6 Programming B - Programming quizzes To explain that a sequence of commands has a start - To explain that a sequence of commands has an outcome - To create a program using a given design - To create a program using my own design - To decide how my project can be improved To decide how my project can be improved Chosen - I can explain how I changed my work " -I can identify that a program needs to be started - I can identify the start of a sequence - I can show how to run my program" " -I can change the outcome of a sequence of commands - I can match two sequences with the same outcome - I can predict the outcome of a sequence of commands - I can decide which blocks to use to meet the design - I can choose backgrounds for the design - I can choose characters for the design - I can choose characters for the design - I can choose the images for my own design - I can create an algorithm" " -I can compare my project to my design - I can debug my program			" -I can add a sequence of notes to my rhythm
- I can create my animal's rhythm on a computer" "-I can explain how I changed my work - I can listen to music and describe how it makes me ference of commands has a start - To explain that a sequence of commands has a start - To explain that a sequence of commands has an outcome - To create a program using a given design - To change a given design - To create a program using my own design - To decide how my project can be improved - I can create my animal's rhythm on a computer" "-I can review my work" "-I can identify that a program needs to be started - I can identify the start of a sequence - I can show how to run my program" "-I can change the outcome of a sequence of commands - I can match two sequences with the same outcome - I can predict the outcome of a sequence of commands - I can decide which blocks to use to meet the design - I can choose backgrounds for the design - I can choose characters for the design - I can create a program based on the new design" - I can create a program based on the new design - I can create an algorithm" "-I can compare my project to my design - I can debug my program		2	- I can create a rhythm which represents an animal I've
Term 6 Programming B - Programming quizzes -To explain that a sequence of commands has a start -To explain that a sequence of commands has an outcome -To create a program using a given design -To create a program using my own design -To decide how my project can be improved -To decide how my project can be improved -To create a program using my own design -To decide how my project can be improved -To create a program using my own design -To decide how my project can be improved -To decide which blocks to use to meet the design -To can choose characters for the design -To can choose characters for the design -To can choose the images for my own design -To can create an algorithm -To can create an algorithm -To can create an algorithm -To decide which blocks to use to meet the design -To can choose characters for the design -To can create a program using my own design -To can create an algorithm -To can create an algorithm -To can build the sequences of blocks to match my design -To can change the outcome of a sequence of commands -To can build the sequences of blocks to use to meet the design -To can change			chosen
Term 6 Programming B - Programming quizzes -To explain that a sequence of commands has a start -To explain that a sequence of commands has a start -To explain that a sequence of commands has an outcome -To create a program using a given design -To change a given design -To create a program using my own design -To decide how my project can be improved -I can lidentify that a program needs to be started -I can identify the start of a sequence -I can show how to run my program" -I can change the outcome of a sequence of commands -I can predict the outcome of a sequence of commands -I can predict the outcome of a sequence of commands -I can build the sequences of blocks I need -I can decide which blocks to use to meet the design -I can choose backgrounds for the design -I can choose characters for the design -I can choose the images for my own design -I can create an algorithm" -I can compare my project to my design -I can debug my program			
Term 6 Programming B - Programming quizzes -To explain that a sequence of commands has a start -To explain that a sequence of commands has an outcome -To create a program using a given design -To change a given design -To decide how my project can be improved -To decide how my project can be improved -To change a given design -To ach angle the outcome of a sequence of commands -I can match two sequences with the same outcome -I can predict the outcome of a sequence of commands -I can build the sequences of blocks I need -I can decide which blocks to use to meet the design -I can choose backgrounds for the design -I can choose characters for the design -I can choose the images for my own design -I can create an algorithm" -I can compare my project to my design -I can debug my program			
Term 6 Programming B - Programming quizzes -To explain that a sequence of commands has a start -To explain that a sequence of commands has an outcome -To create a program using a given design -To change a given design -To create a program using my own design -To decide how my project can be improved -To decide how my project can be improved -To an identify that a program needs to be started -I can identify that a program needs to be started -I can identify that a program needs to be started -I can identify that a program needs to be started -I can identify that a program needs to be started -I can identify that a program needs to be started -I can identify that a program needs to be started -I can show how to run my program! "-I can change the outcome of a sequence of commands -I can match two sequences with the same outcome -I can build the sequences of blocks I need -I can work out the actions of a sprite in an algorithm! "-I can choose backgrounds for the design -I can create a program based on the new design! "-I can choose the images for my own design -I can create an algorithm! "-I can compare my project to my design -I can debug my program			
Programming B - Programming quizzes commands has a start -To explain that a sequence of commands has an outcome -To create a program using a given design -To change a given design -To create a program using my own design -To decide how my project can be improved commands has a start -I can identify the start of a sequence -I can show how to run my program "-I can change the outcome of a sequence of commands -I can match two sequences with the same outcome -I can build the sequences of blocks I need -I can decide which blocks to use to meet the design -I can choose backgrounds for the design -I can choose characters for the design -I can choose the images for my own design -I can compare my project to my design -I can debug my program			
-To explain that a sequence of commands has an outcome -To create a program using a given design -To create a program using my own design -To decide how my project can be improved -I can show how to run my program" "-I can change the outcome of a sequence of commands -I can match two sequences with the same outcome -I can build the sequences of blocks I need -I can decide which blocks to use to meet the design -I can choose backgrounds for the design -I can create a program based on the new design" -I can choose the images for my own design -I can compare my project to my design -I can debug my program			
commands has an outcome -To create a program using a given design -To change a given design -To create a program using my own design -To decide how my project can be improved " -I can change the outcome of a sequence of commands - I can match two sequences with the same outcome - I can predict the outcome of a sequence of commands " -I can build the sequences of blocks I need - I can decide which blocks to use to meet the design - I can choose backgrounds for the design - I can choose characters for the design - I can choose the images for my own design - I can compare my project to my design - I can debug my program			
-To create a program using a given design -To change a given design -To create a program using my own design -To decide how my project can be improved -I can match two sequences with the same outcome -I can predict the outcome of a sequence of commands -I can build the sequences of blocks I need -I can decide which blocks to use to meet the design -I can choose backgrounds for the design -I can choose characters for the design -I can create a program based on the new design -I can choose the images for my own design -I can compare my project to my design -I can debug my program	Programming quizzes		
design -To change a given design -To create a program using my own design -To decide how my project can be improved - I can match two sequences with the same outcome - I can predict the outcome of a sequence of commands " -I can build the sequences of blocks I need - I can decide which blocks to use to meet the design - I can choose backgrounds for the design - I can choose characters for the design - I can create a program based on the new design" " -I can build sequences of blocks to match my design - I can create an algorithm" " -I can compare my project to my design - I can debug my program			·
-To change a given design -To create a program using my own design -To decide how my project can be improved - I can predict the outcome of a sequence of commands " - I can build the sequences of blocks I need - I can decide which blocks to use to meet the design - I can choose backgrounds for the design - I can choose characters for the design - I can create a program based on the new design" " - I can build sequences of blocks to match my design - I can create an algorithm" " - I can compare my project to my design - I can debug my program			
-To create a program using my own design -To decide how my project can be improved " -I can build the sequences of blocks I need - I can decide which blocks to use to meet the design - I can work out the actions of a sprite in an algorithm" " -I can choose backgrounds for the design - I can create a program based on the new design" " -I can build sequences of blocks to match my design - I can create an algorithm" " -I can compare my project to my design - I can debug my program			
design -To decide how my project can be improved - I can decide which blocks to use to meet the design - I can work out the actions of a sprite in an algorithm" " -I can choose backgrounds for the design - I can choose characters for the design - I can create a program based on the new design" " -I can build sequences of blocks to match my design - I can create an algorithm" " -I can compare my project to my design - I can debug my program			
-To decide how my project can be improved - I can work out the actions of a sprite in an algorithm" " -I can choose backgrounds for the design - I can choose characters for the design - I can create a program based on the new design" " -I can build sequences of blocks to match my design - I can create an algorithm" " -I can compare my project to my design - I can debug my program			
improved " -I can choose backgrounds for the design - I can choose characters for the design - I can create a program based on the new design" " -I can build sequences of blocks to match my design - I can choose the images for my own design - I can create an algorithm" " -I can compare my project to my design - I can debug my program			
- I can choose characters for the design - I can create a program based on the new design" " -I can build sequences of blocks to match my design - I can choose the images for my own design - I can create an algorithm" " -I can compare my project to my design - I can debug my program			
- I can create a program based on the new design" " -I can build sequences of blocks to match my design - I can choose the images for my own design - I can create an algorithm" " -I can compare my project to my design - I can debug my program		improved	
" -I can build sequences of blocks to match my design - I can choose the images for my own design - I can create an algorithm" " -I can compare my project to my design - I can debug my program			
- I can choose the images for my own design - I can create an algorithm" " -I can compare my project to my design - I can debug my program			
- I can create an algorithm" " -I can compare my project to my design - I can debug my program			
" -I can compare my project to my design - I can debug my program			
- I can debug my program			
- I can improve my project by adding features"			
			- I can improve my project by adding features"

End point at the end of KS 1			
National Cu	National Curriculum		
CS1/1.1	Understand what algorithms are; how they are implemented as programs on digital devices; and that programs execute by following precise and unambiguous instructions.		
CS1/1.2	Create and debug simple programs.		
CS1/1.3	Use logical reasoning to predict the behaviour of simple programs.		
IT1/1.4	Use technology purposefully to create, organise, store, manipulate and retrieve digital content.		
DL1/1.5	Recognise common uses of information technology beyond school.		
DL1/1.6	Use technology safely and respectfully, keeping personal information private; identify where to go for help and support when they have concerns about material on the internet or other online technologies.		



Year 3 Neptune Class

Term	Knowledge	Skills
Term1 Computing systems and	-To explain how digital devices function	" -I can explain that digital devices accept inputs - I can explain that digital devices produce outputs
networks – Connecting	-To identify input and output devices	- I can follow a process"
computers	-To recognise how digital devices	" -I can classify input and output devices
	can change the way we work	- I can describe a simple process
	-To explain how a computer network	- I can design a digital device"
	can be used to share information	" -l can explain how I use digital devices for different
	-To explore how digital devices can	activities
	be connected	- I can recognise similarities between using digital devices and non-digital tools
	-To recognise the physical components of a network	- I can suggest differences between using digital
	components of a network	devices and non-digital tools"
		" -I can discuss why we need a network switch
		- I can explain how messages are passed through
		multiple connections
		- I can recognise different connections"
	7,5	" -I can demonstrate how information can be passed
	1200	between devices
		- I can explain the role of a switch, server, and wireles
		access point in a network
	1	- I can recognise that a computer network is made up
	, , , ,	of a number of devices"
		" -l can identify how devices in a network are
	V /X //	connected together
	VX)	- I can identify networked devices around me
Torm ?	To explain that enimation is a	- I can identify the benefits of computer networks"
Term 2 Creating media - Stop-	-To explain that animation is a sequence of drawings or	" -l can create an effective flip book—style animation- I can draw a sequence of pictures
frame animation	photographs	- I can explain how an animation/flip book works"
mame animation	-To relate animated movement with a	"-I can create an effective stop-frame animation
	sequence of images	- I can explain why little changes are needed for each
	-To plan an animation	frame
	-To identify the need to work	- I can predict what an animation will look like"
	consistently and carefully	" -l can break down a story into settings, characters
	-To review and improve an animation	and events
	-To evaluate the impact of adding	- I can create a storyboard
	other media to an animation	- I can describe an animation that is achievable on
		screen"
		"-I can evaluate the quality of my animation
		- I can review a sequence of frames to check my work
		- I can use onion skinning to help me make small
		changes between frames" " -l can evaluate another learner's animation
		- I can explain ways to make my animation better
		- I can improve my animation based on feedback"
		" -I can add other media to my animation
		- I can evaluate my final film
		- I can explain why I added other media to my
		animation"
Term 3	-To explore a new programming	" -I can choose a word which describes an on-screen
Programming A -	environment	action for my plan
Sequencing sounds	-To identify that commands have an	- I can create a program following a design
	outcome	- I can identify that each sprite is controlled by the
	-To explain that a program has a	commands I choose"
	start	" -l can create a sequence of connected commands
	-To recognise that a sequence of	- I can explain that the objects in my project will
	commands can have an order	respond exactly to the code
	-To change the appearance of my	- I can start a program in different ways"
	project	" -I can combine sound commands
	-To create a project from a task	- I can explain what a sequence is
	description	- I can order notes into a sequence"
		" -I can build a sequence of commands

		- I can decide the actions for each sprite in a program - I can make design choices for my artwork" " -I can identify and name the objects I will need for a project - I can implement my algorithm as code - I can relate a task description to a design"
Term 4 Data and information – Branching databases	-To create questions with yes/no answers -To identify the attributes needed to collect data about an object -To create a branching database -To explain why it is helpful for a database to be well structured -To plan the structure of a branching database -To independently create an identification tool	 "-I can create two groups of objects separated by one attribute - I can investigate questions with yes/no answers - I can make up a yes/no question about a collection of objects " -I can arrange objects into a tree structure - I can create a group of objects within an existing group - I can select an attribute to separate objects into groups " -I can group objects using my own yes/no questions - I can select objects to arrange in a branching database
	ZER'S CE	- I can test my branching database to see if it works" " -I can compare two branching database structures - I can create yes/no questions using given attributes - I can explain that questions need to be ordered carefully to split objects into similarly sized groups" " -I can create a physical version of a branching database - I can create questions that will enable objects to be uniquely identified - I can independently create questions to use in a branching database " -I can create a branching database that reflects my plan - I can suggest real-world uses for branching databases
Term 5 Creating media – Desktop publishing	-To recognise how text and images convey information -To recognise that text and layout can be edited -To choose appropriate page settings -To add content to a desktop publishing publication -To consider how different layouts can suit different purposes -To consider the benefits of desktop publishing	- I can work with a partner to test my identification tool" "-I can explain the difference between text and images - I can identify the advantages and disadvantages of using text and images - I can recognise that text and images can communicate messages clearly" "-I can change font style, size, and colours for a given purpose - I can edit text - I can explain that text can be changed to communicate more clearly" "-I can create a template for a particular purpose - I can define the term 'page orientation' - I can recognise placeholders and say why they are important" "-I can choose the best locations for my content - I can make changes to content after I've added it - I can paste text and images to create a magazine cover" "-I can choose a suitable layout for a given purpose - I can identify different layouts - I can match a layout to a purpose" "-I can compare work made on desktop publishing to work created by hand - I can identify the uses of desktop publishing in the real world - I can say why desktop publishing might be helpful"
Term 6 Programming B - Events and actions in programs	-To explain how a sprite moves in an existing project -To create a program to move a sprite in four directions	" -I can choose blocks to set up my program - I can consider the real world when making design choices - I can use a programming extension"

- -To adapt a program to a new context
- -To develop my program by adding features
- -To identify and fix bugs in a program -To design and create a maze-based challenge
- " -I can build more sequences of commands to make my design work
- I can choose suitable keys to turn on additional features
- I can identify additional features (from a given set of blocks)"
- " -I can match a piece of code to an outcome
- I can modify a program using a design
- I can test a program against a given design"
- " -I can evaluate my project
- I can implement my design
- I can make design choices and justify them"




Year 4 Mercury Class

Term	Knowledge	Skills
Term1 Computing systems and networks – The Internet	-To describe how networks physically connect to other networks -To recognise how networked devices make up the internet -To outline how websites can be shared via the World Wide Web (WWW) -To describe how content can be added and accessed on the World Wide Web (WWW) -To recognise how the content of the WWW is created by people -To evaluate the consequences of unreliable content	"-I can demonstrate how information is shared across the internet - I can describe the internet as a network of networks - I can discuss why a network needs protecting" "-I can describe networked devices and how they connect - I can explain that the internet is used to provide many services - I can recognise that the World Wide Web contains websites and web pages" "-I can describe how to access websites on the WWW - I can describe where websites are stored when uploaded to the WWW - I can explain the types of media that can be shared on the WWW" "-I can explain that internet services can be used to create content online - I can explain what media can be found on websites - I can recognise that I can add content to the WWW" "-I can explain that there are rules to protect content - I can explain that websites and their content are created by people - I can suggest who owns the content on websites " "-I can explain that not everything on the World Wide Web is true - I can explain why I need to think carefully before I share or reshare content - I can explain why some information I find online may not be honest, accurate, or legal" "-I can discuss what sounds can be added to a podcast
Creating media - Audio production	recorded -To explain that audio recordings can be edited -To recognise the different parts of creating a podcast project -To apply audio editing skills independently -To combine audio to enhance my podcast project -To evaluate the effective use of audio	- I can inspect the soundwave view to know where to trim my recording - I can re-record my voice to improve my recording" " -I can explain how sounds can be combined to make a podcast more engaging - I can plan appropriate content for a podcast - I can save my project so the different parts remain editable" " -I can improve my voice recordings - I can record content following my plan - I can review the quality of my recordings" " -I can arrange multiple sounds to create the effect I want - I can explain the difference between saving a project and exporting an audio file - I can open my project to continue working on it" " -I can choose appropriate edits to improve my podcast - I can listen to an audio recording to identify its strengths - I can suggest improvements to an audio recording"
Term 3 Programming A – Repetition in shapes	-To identify that accuracy in programming is important -To create a program in a text-based language -To explain what 'repeat' means -To modify a count-controlled loop to produce a given outcome -To decompose a task into small steps -To create a program that uses count-controlled loops to produce a given outcome	" -I can create a code snippet for a given purpose - I can explain the effect of changing a value of a command - I can program a computer by typing commands" " -I can test my algorithm in a text-based language - I can use a template to create a design for my program - I can write an algorithm to produce a given outcome" " -I can identify everyday tasks that include repetition as part of a sequence, eg brushing teeth, dance moves - I can identify patterns in a sequence - I can use a count-controlled loop to produce a given outcome"

		" -I can choose which values to change in a loop
		- I can identify the effect of changing the number of
		times a task is repeated
		- I can predict the outcome of a program containing a
		count-controlled loop" " -I can explain that a computer can repeatedly call a
		procedure
		- I can identify 'chunks' of actions in the real world
		- I can use a procedure in a program"
		" -I can design a program that includes count-controlled
		loops
		- I can develop my program by debugging it
Town 4	To you a digital daying to collect	- I can make use of my design to write a program"
Term 4 Data and information	-To use a digital device to collect data automatically	" -I can explain what data can be collected using sensors
Data logging	-To explain that a data logger	- I can identify that data from sensors can be recorded
2 4.14 10 99 11 19	collects 'data points' from sensors	- I can use data from a sensor to answer a given
	over time	question"
	-To recognise how a computer	"-I can identify the intervals used to collect data
	can help us analyse data	- I can recognise that a data logger collects data at given
	-To identify the data needed to	points
	answer questions " -To use data from sensors to	- I can talk about the data that I have captured" " -I can explain that there are different ways to view data
	answer questions	- I can sort data to find information
	"	- I can view data at different levels of detail"
	/	" -l can plan how to collect data using a data logger
		- I can propose a question that can be answered using
		logged data
		- I can use a data logger to collect data"
	· XX	" -I can draw conclusions from the data that I have collected
	XX	- I can explain the benefits of using a data logger
		- I can interpret data that has been collected using a
	\longrightarrow	data logger"
Term 5	-To explain that the composition	" -I can experiment with different colour effects
Creating media –	of digital images can be changed	- I can explain that different colour effects make you
Photo editing	-To explain that colours can be changed in digital images	think and feel different things - I can explain why I chose certain colour effects"
	-To explain how cloning can be	" -I can add to the composition of an image by cloning
	used in photo editing	- I can identify how a photo edit can be improved
	-To explain that images can be	- I can remove parts of an image using cloning"
	combined	"-I can experiment with tools to select and copy part of
	-To combine images for a	an image
	purpose -To evaluate how changes can	- I can explain why photos might be edited
		- I can use a range of tools to copy between images"
		- I can use a range of tools to copy between images" " -I can choose suitable images for my project
	improve an image	" -l can choose suitable images for my project
		" -I can choose suitable images for my project- I can create a project that is a combination of other images
		 " -I can choose suitable images for my project - I can create a project that is a combination of other images - I can describe the image I want to create
		 " -I can choose suitable images for my project - I can create a project that is a combination of other images - I can describe the image I want to create " -I can combine text and my image to complete the
		 " -I can choose suitable images for my project - I can create a project that is a combination of other images - I can describe the image I want to create " -I can combine text and my image to complete the project
		 "-I can choose suitable images for my project -I can create a project that is a combination of other images -I can describe the image I want to create "-I can combine text and my image to complete the project -I can review images against a given criteria
Term 6		 " -I can choose suitable images for my project - I can create a project that is a combination of other images - I can describe the image I want to create " -I can combine text and my image to complete the project
Programming B –	-To explain that in programming there are infinite loops and count	" -I can choose suitable images for my project - I can create a project that is a combination of other images - I can describe the image I want to create" " -I can combine text and my image to complete the project - I can review images against a given criteria - I can use feedback to guide making changes" " -I can choose when to use a count-controlled and an infinite loop
	-To explain that in programming there are infinite loops and count controlled loops	" -I can choose suitable images for my project - I can create a project that is a combination of other images - I can describe the image I want to create" " -I can combine text and my image to complete the project - I can review images against a given criteria - I can use feedback to guide making changes" " -I can choose when to use a count-controlled and an infinite loop - I can modify loops to produce a given outcome
Programming B –	-To explain that in programming there are infinite loops and count controlled loops -To develop a design that	" -I can choose suitable images for my project - I can create a project that is a combination of other images - I can describe the image I want to create" " -I can combine text and my image to complete the project - I can review images against a given criteria - I can use feedback to guide making changes" " -I can choose when to use a count-controlled and an infinite loop - I can modify loops to produce a given outcome - I can recognise that some programming languages
Programming B –	-To explain that in programming there are infinite loops and count controlled loops -To develop a design that includes two or more loops which	 "-I can choose suitable images for my project -I can create a project that is a combination of other images -I can describe the image I want to create" "-I can combine text and my image to complete the project -I can review images against a given criteria -I can use feedback to guide making changes" "-I can choose when to use a count-controlled and an infinite loop -I can modify loops to produce a given outcome -I can recognise that some programming languages enable more than one process to be run at once"
Programming B –	-To explain that in programming there are infinite loops and count controlled loops -To develop a design that includes two or more loops which run at the same time	" -I can choose suitable images for my project - I can create a project that is a combination of other images - I can describe the image I want to create" " -I can combine text and my image to complete the project - I can review images against a given criteria - I can use feedback to guide making changes" " -I can choose when to use a count-controlled and an infinite loop - I can modify loops to produce a given outcome - I can recognise that some programming languages enable more than one process to be run at once" " -I can choose which action will be repeated for each
Programming B –	-To explain that in programming there are infinite loops and count controlled loops -To develop a design that includes two or more loops which run at the same time -To modify an infinite loop in a	" -I can choose suitable images for my project - I can create a project that is a combination of other images - I can describe the image I want to create" " -I can combine text and my image to complete the project - I can review images against a given criteria - I can use feedback to guide making changes" " -I can choose when to use a count-controlled and an infinite loop - I can modify loops to produce a given outcome - I can recognise that some programming languages enable more than one process to be run at once" " -I can choose which action will be repeated for each object
Programming B –	-To explain that in programming there are infinite loops and count controlled loops -To develop a design that includes two or more loops which run at the same time	 "-I can choose suitable images for my project - I can create a project that is a combination of other images - I can describe the image I want to create "-I can combine text and my image to complete the project - I can review images against a given criteria - I can use feedback to guide making changes "-I can choose when to use a count-controlled and an infinite loop - I can modify loops to produce a given outcome - I can recognise that some programming languages enable more than one process to be run at once "-I can choose which action will be repeated for each object - I can evaluate the effectiveness of the repeated sequences used in my program
Programming B –	-To explain that in programming there are infinite loops and count controlled loops -To develop a design that includes two or more loops which run at the same time -To modify an infinite loop in a given program -To design a project that includes repetition	 "-I can choose suitable images for my project - I can create a project that is a combination of other images - I can describe the image I want to create "-I can combine text and my image to complete the project - I can review images against a given criteria - I can use feedback to guide making changes "-I can choose when to use a count-controlled and an infinite loop - I can modify loops to produce a given outcome - I can recognise that some programming languages enable more than one process to be run at once "-I can choose which action will be repeated for each object - I can evaluate the effectiveness of the repeated sequences used in my program - I can explain what the outcome of the repeated action
Programming B –	-To explain that in programming there are infinite loops and count controlled loops -To develop a design that includes two or more loops which run at the same time -To modify an infinite loop in a given program -To design a project that includes repetition -To create a project that includes	"-I can choose suitable images for my project - I can create a project that is a combination of other images - I can describe the image I want to create" "-I can combine text and my image to complete the project - I can review images against a given criteria - I can use feedback to guide making changes" "-I can choose when to use a count-controlled and an infinite loop - I can modify loops to produce a given outcome - I can recognise that some programming languages enable more than one process to be run at once" "-I can choose which action will be repeated for each object - I can evaluate the effectiveness of the repeated sequences used in my program - I can explain what the outcome of the repeated action should be"
Programming B –	-To explain that in programming there are infinite loops and count controlled loops -To develop a design that includes two or more loops which run at the same time -To modify an infinite loop in a given program -To design a project that includes repetition	"-I can choose suitable images for my project - I can create a project that is a combination of other images - I can describe the image I want to create" "-I can combine text and my image to complete the project - I can review images against a given criteria - I can use feedback to guide making changes" "-I can choose when to use a count-controlled and an infinite loop - I can modify loops to produce a given outcome - I can recognise that some programming languages enable more than one process to be run at once" "-I can choose which action will be repeated for each object - I can evaluate the effectiveness of the repeated sequences used in my program - I can explain what the outcome of the repeated action should be" "-I can explain the effect of my changes
Programming B –	-To explain that in programming there are infinite loops and count controlled loops -To develop a design that includes two or more loops which run at the same time -To modify an infinite loop in a given program -To design a project that includes repetition -To create a project that includes	"-I can choose suitable images for my project - I can create a project that is a combination of other images - I can describe the image I want to create" "-I can combine text and my image to complete the project - I can review images against a given criteria - I can use feedback to guide making changes" "-I can choose when to use a count-controlled and an infinite loop - I can modify loops to produce a given outcome - I can recognise that some programming languages enable more than one process to be run at once" "-I can choose which action will be repeated for each object - I can evaluate the effectiveness of the repeated sequences used in my program - I can explain what the outcome of the repeated action should be"

	- I can re-use existing code snippets on new sprites" " -I can develop my own design explaining what my project will do - I can evaluate the use of repetition in a project - I can select key parts of a given project to use in my own design" " -I can build a program that follows my design - I can evaluate the steps I followed when building my
	project - I can refine the algorithm in my design"




Year 5 Saturn Class

Term	Knowledge	Skills
Term1 Computing systems and networks - Systems and searching	-To explain that computers can be connected together to form systems -To recognise the role of computer systems in our lives -To experiment with search engines -To describe how search engines select results -To explain how search results are ranked -To recognise why the order of results is important, and to whom	"-I can explain the benefits of a given computer system - I can identify tasks that are managed by computer systems - I can identify the human elements of a computer system" "-I can compare results from different search engines - I can make use of a web search to find specific information - I can refine my web search" "-I can explain why we need tools to find things online - I can recognise the role of web crawlers in creating an index - I can relate a search term to the search engine's index" "-I can explain that a search engine follows rules to rank results - I can give examples of criteria used by search engines to rank results - I can order a list by rank" "-I can describe some of the ways that search results can be influenced - I can explain how search engines make money
Term 2 Creating media - Video production	-To explain what makes a video effective -To identify digital devices that can record video -To capture video using a range of techniques -To create a storyboard -To identify that video can be improved through reshooting and editing -To consider the impact of the choices made when making and sharing a video	- I can recognise some of the limitations of search engines" " -I can compare features in different videos - I can explain that video is a visual media format - I can identify features of videos" " -I can experiment with different camera angles - I can identify and find features on a digital video recording device - I can make use of a microphone" " -I can capture video using a range of filming techniques - I can review how effective my video is - I can suggest filming techniques for a given purpose" " -I can create and save video content - I can decide which filming techniques I will use - I can outline the scenes of my video" " -I can explain how to improve a video by reshooting and editing - I can select the correct tools to make edits to my video - I can store, retrieve, and export my recording to a computer" " -I can evaluate my video and share my opinions - I can make edits to my video and improve the final outcome - I can recognise that my choices when making a video will impact on the quality of the final outcome"
Term 3 Programming A – Selection in physical computing	-To control a simple circuit connected to a computer -To write a program that includes count-controlled loops -To explain that a loop can stop when a condition is met -To explain that a loop can be used to repeatedly check whether a condition has been met -To design a physical project that includes selection -To create a program that controls a physical computing project	"-I can create a simple circuit and connect it to a microcontroller - I can explain what an infinite loop does - I can program a microcontroller to make an LED switch on" "-I can connect more than one output component to a microcontroller - I can design sequences that use count-controlled loops - I can use a count-controlled loop to control outputs" "-I can design a conditional loop - I can explain that a condition is either true or false - I can program a microcontroller to respond to an input" "-I can explain that a condition being met can start an action - I can identify a condition and an action in my project - I can use selection (an 'ifthen' statement) to direct the flow of a program" "-I can create a detailed drawing of my project - I can identify a real-world example of a condition starting an action" "-I can test and debug my project - I can use selection to produce an intended outcome - I can write an algorithm that describes what my model will do"

Term 4 Data and information – Flat-file databases	-To use a form to record information -To compare paper and computer-based databases -To outline how you can answer questions by grouping and then sorting data -To explain that tools can be used to select specific data -To explain that computer programs can be used to compare data visually -To use a real-world database to answer questions	" -I can create a database using cards - I can explain how information can be recorded - I can order, sort, and group my data cards" " -I can choose which field to sort data by to answer a given question - I can explain what a field and a record is in a database - I can navigate a flat-file database to compare different views of information" " -I can combine grouping and sorting to answer specific questions - I can explain that data can be grouped using chosen values - I can group information using a database" " -I can choose multiple criteria to answer a given question - I can choose which field and value are required to answer a given question - I can outline how 'AND' and 'OR' can be used to refine data selection" " -I can explain the benefits of using a computer to create charts - I can refine a chart by selecting a particular filter - I can select an appropriate chart to visually compare data" " -I can ask questions that will need more than one field to answer - I can present my findings to a group
Term 5 Creating media – Introduction to vector graphics	-To identify that drawing tools can be used to produce different outcomes -To create a vector drawing by combining shapes -To use tools to achieve a desired effect -To recognise that vector drawings consist of layers -To group objects to make them easier to work with -To apply what I have learned about vector drawings	- I can refine a search in a real-world context " " -I can discuss how vector drawings are different from paper-based drawings - I can experiment with the shape and line tools - I can recognise that vector drawings are made using shapes" " -I can explain that each element added to a vector drawing is an object - I can identify the shapes used to make a vector drawing - I can move, resize, and rotate objects I have duplicated" " -I can explain how alignment grids and resize handles can be used to improve consistency - I can modify objects to create a new image - I can use the zoom tool to help me add detail to my drawings" " -I can change the order of layers in a vector drawing - I can identify that each added object creates a new layer in the drawing - I can copy part of a drawing by duplicating several objects - I can recognise when I need to group and ungroup objects - I can reuse a group of objects to further develop my vector drawing" " -I can compare vector drawings to freehand paint drawings - I can create a vector drawing for a specific purpose - I can reflect on the skills I have used and why I have used them"
Term 6 Programming B – Selection in quizzes	-To explain how selection is used in computer programs -To relate that a conditional statement connects a condition to an outcome -To explain how selection directs the flow of a program -To design a program which uses selection -To create a program which uses selection -To evaluate my program	" -I can identify conditions in a program - I can modify a condition in a program - I can recall how conditions are used in selection" " -I can create a program with different outcomes using selection - I can identify the condition and outcomes in an 'if then else' statement - I can use selection in an infinite loop to check a condition" " -I can design the flow of a program which contains 'if then else' - I can explain that program flow can branch according to a condition - I can show that a condition can direct program flow in one of two ways" " -I can identify the outcome of user input in an algorithm

	 I can outline a given task I can use a design format to outline my project" " -I can implement my algorithm to create the first section of my program I can share my program with others I can test my program" " -I can extend my program further I can identify the setup code I need in my program I can identify ways the program could be improved"
--	---



Year 6 Jupiter Class

Term	Knowledge	Skills
Term 1	-To explain the importance of internet	" -I can describe how computers use addresses to
Computing systems and networks - Communication and collaboration	addresses -To recognise how data is transferred across the internet -To explain how sharing information online can help people to work	access websites - I can explain that internet devices have addresses - I can recognise that data is transferred using agreed methods " " -I can explain that all data transferred over the internet
	together -To evaluate different ways of working together online -To recognise how we communicate using technology -To evaluate different methods of	is in packets - I can explain that data is transferred over networks in packets - I can identify and explain the main parts of a data packet" " -I can explain that the internet allows different media to
	online communication	be shared - I can recognise how to access shared files stored online - I can send information over the internet in different
	ER'S	ways" " -I can explain how the internet enables effective collaboration - I can identify different ways of working together online - I can recognise that working together on the internet can be public or private" " -I can choose methods of communication to suit
		particular purposes - I can explain the different ways in which people communicate - I can identify that there are a variety of ways to communicate over the internet" " -I can compare different methods of communicating on the internet - I can decide when I should and should not share
		information online - I can explain that communication on the internet may not be private"
Term2 Creating media – Web page creation	-To review an existing website and consider its structure -To plan the features of a web page -To consider the ownership and use of images (copyright) -To recognise the need to preview pages -To outline the need for a navigation path -To recognise the implications of linking to content owned by other people	" -I can discuss the different types of media used on websites - I can explore a website - I know that websites are written in HTML" " -I can draw a web page layout that suits my purpose - I can recognise the common features of a web page - I can suggest media to include on my page" " -I can describe what is meant by the term 'fair use' - I can find copyright-free images - I can say why I should use copyright-free images" " -I can add content to my own web page - I can evaluate what my web page looks like on different devices and suggest/make edits - I can preview what my web page looks like" " -I can describe why navigation paths are useful - I can explain what a navigation path is - I can make multiple web pages and link them using hyperlinks" " -I can create hyperlinks to link to other people's work
Term 3 Programming A – Variables in games	-To define a 'variable' as something that is changeable -To explain why a variable is used in a program	 I can evaluate the user experience of a website I can explain the implication of linking to content owned by others" " -I can explain that the way a variable changes can be defined I can identify examples of information that is variable I can identify that variables can hold numbers or
gamoo	-To choose how to improve a game by using variables	letters" " -I can explain that a variable has a name and a value

	-To design a project that builds on a	- I can identify a program variable as a placeholder in
	given example	memory for a single value
	-To use my design to create a project	- I can recognise that the value of a variable can be
	-To evaluate my project	changed"
		" -l can decide where in a program to change a variable
		- I can make use of an event in a program to set a
		variable
		- I can recognise that the value of a variable can be used by a program"
		" -I can choose the artwork for my project
		- I can create algorithms for my project
		- I can explain my design choices"
		" -l can choose a name that identifies the role of a
		variable
		- I can create the artwork for my project
		- I can test the code that I have written"
		" -I can identify ways that my game could be improved
		- I can share my game with others
		- I can use variables to extend my game"
Term 4	-To create a data set in a spreadsheet	" -l can collect data
Data and	-To build a data set in a spreadsheet	- I can enter data into a spreadsheet
information –	-To explain that formulas can be used	- I can suggest how to structure my data"
Spreadsheets	to produce calculated data	"-I can apply an appropriate format to a cell
	-To apply formulas to data	- I can choose an appropriate format for a cell
	-To create a spreadsheet to plan an	- I can explain what an item of data is"
	event -To choose suitable ways to present	" -l can construct a formula in a spreadsheet
	data	- I can explain which data types can be used in calculations
	uata	- I can identify that changing inputs changes outputs"
	\checkmark \times \times \times	" -I can apply a formula to multiple cells by duplicating it
		- I can calculate data using different operations
		- I can create a formula which includes a range of cells"
		" -I can apply a formula to calculate the data I need to
		answer questions
		- I can explain why data should be organised
		- I can use a spreadsheet to answer questions"
		" -l can produce a chart
		- I can suggest when to use a table or chart
		- I can use a chart to show the answer to questions"
Term 5	-To recognise that you can work in	" -I can add 3D shapes to a project
Creating media –	three dimensions on a computer	- I can move 3D shapes relative to one another
3D Modelling	-To identify that digital 3D objects can	- I can view 3D shapes from different perspectives"
	be modified	" -l can lift/lower 3D objects
	-To recognise that objects can be combined in a 3D model	I can recolour a 3D objectI can resize an object in three dimensions"
	-To create a 3D model for a given	" -I can duplicate 3D objects
	purpose	- I can group 3D objects
	-To plan my own 3D model	- I can rotate objects in three dimensions"
	-To create my own digital 3D model	" -I can accurately size 3D objects
	, 1 3 1 3 1 1 5 1 1 1 5 1 1 1	- I can combine a number of 3D objects
		- I can show that placeholders can create holes in 3D
		objects"
		" - I can analyse a 3D model
		- I can choose objects to use in a 3D model
		- I can combine objects in a design"
		" -I can construct a 3D model based on a design
		- I can explain how my 3D model could be improved
Town C	To exects a new recent to the control of	- I can modify my 3D model to improve it"
Term 6	-To create a program to run on a	" -l can apply my knowledge of programming to a new
Programming B -	controllable device -To explain that selection can control	environment
Songing	r - ro expiairi irial selection can control	- I can test my program on an emulator
Sensing		
Sensing movement	the flow of a program	- I can transfer my program to a controllable device"
_	the flow of a program -To update a variable with a user input	" -I can determine the flow of a program using selection
_	the flow of a program -To update a variable with a user input -To use a conditional statement to	" -I can determine the flow of a program using selection - I can identify examples of conditions in the real world
_	the flow of a program -To update a variable with a user input	" -I can determine the flow of a program using selection

-To design a project that uses inputs and outputs on a controllable device -To develop a program to use inputs and outputs on a controllable device	" -I can experiment with different physical inputs - I can explain that checking a variable doesn't change its value - I can use a condition to change a variable" " -I can explain the importance of the order of conditions in else, if statements - I can modify a program to achieve a different outcome - I can use an operand (e.g. <>=) in an if, then statement" " -I can decide what variables to include in a project - I can design the algorithm for my project - I can design the program flow for my project" " -I can create a program based on my design - I can use a range of approaches to find and fix bugs"

	End point at the end of KS2	
National Cu	rriculum	
CS2/1.1	Design, write and debug programs that accomplish specific goals, including controlling or simulating physical systems; solve problems by decomposing them into smaller parts.	
CS2/1.2	Use sequence, selection, and repetition in programs; work with variables and various forms of input and output.	
CS2/1.3	Use logical reasoning to explain how some simple algorithms work and to detect and correct errors in algorithms and programs.	
CS2/1.4	Understand computer networks including the internet; how they can provide multiple services, such as the world-wide web; and the opportunities they offer for communication and collaboration.	
CS2/1.5	Use search technologies effectively, appreciate how results are selected and ranked, and be discerning in evaluating digital content.	
IT2/1.6	Select, use and combine a variety of software (including internet services) on a range of digital devices to design and create a range of programs, systems and content that accomplish given goals, including collecting, analysing, evaluating and presenting data and information.	
DL2/1.7	Use technology safely, respectfully and responsibly; recognise acceptable/unacceptable behaviour; identify a range of ways to report concerns about content and contact.	